




VETERINARY SECTOR

VETERINARY ELECTROSURGICAL UNIT





All rights reserved ® KALSTEIN France S. A. S., 2 Rue Jean Lantier • 75001 Paris • +33 1 78 95 87 89 / +33 6 80 76 07 10 • https://kalstein.eu KALSTEIN FRANCE, S. A. S





OUR SERVICES

Benefits and Support

In Kalstein France, we take care of the full satisfaction of our customers, that is why we provide value-added services of the highest level based on our experience.



Online Inductions and Trainings

In any part of the world, receive your induction or training from our specialized team of engineers



Quick Response

Our work team is always available to response all your consults or questions, in order to support you in any situation.





#Letsgivemore 💚

Thanks to your purchase, a donation will be made to a non-profit foundation that fights against breast cancer and helps most vulnerable communities.



Technical Support

Enjoy of personalized advice for the correct preventive and corrective maintenance of your equipment, thanks to Kalstein's manuals and articles, special catalogues and video tutorials.





Delivery Logistics

We take care of all the necessary logistics for the dispatch of your goods, whether is by sea, land or.air.



Kalstein Worldwide

With more than 25 years growing with our customers, Kalstein's multiformat and modern content, is now present in more than 10 countries and increasing.

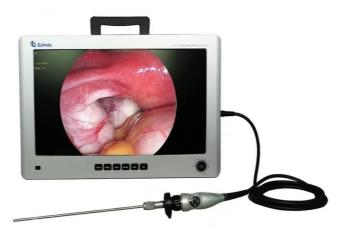


KALSTEIN® Veterinary Electrosurgical Unit

26-inch Mobile High-Definition Endoscopic Imaging System

Model YR06156





Product Description:

- ✓ Monitor/camera/light source and image recorder in a machine
- ✓ Smaller size/Lighter weight/Easy to move
- ✓ Portable power
- ✓ Utilization in variable places and fields
- ✓ Variable laying style/Adjust monitor position any time as required by the operator
- ✓ Compatible with Optics/Electronic/Fiber endoscopy

Features:

- ✓ Camera/Display/Illumination
- ✓ Image recorder/Storage/Replay/Snapshot
- ✓ Simultaneous second transmission
- ✓ Network video transmission
- ✓ Network telecast live/Live browse on network terminal



Technical Description:

Model		YR06156
Medical LED Light Source	Power	≥30W
	Color Temperature	6500K
	Illumination	≥700,000Lux
	Color Render Index	93
	Adjustment Mode	Stepless Adjustment
Integrated Control System	Control Method	Foot Switch/Remote Control
	Wireless Remote Control	Infrared code full function remote control
	Foot Switch	Record/Snapshot
Camera	Sensor	1/3inch Full HD CMOS
	Resolution	1920*1080
	Scanning Method	Progressive Scanning
	Scanning Frame Rate	60fps
	Minimum Illumination	1Lux
	Electronic Shutter	1/60 ~ 1/10000s
	White Balance	Manual/Auto
	Back Light Compensation	Auto



#Letsgivemore 💗

Thanks to your purchase, a donation will be made to a non-profit foundation that fights against breast cancer and helps most vulnerable communities.



All rights reserved ® KALSTEIN France S. A. S., 2 Rue Jean Lantier • 75001 Paris • +33 1 78 95 87 89 / +33 6 80 76 07 10 • https://kalstein.eu KALSTEIN FRANCE, S. A. S







#LETSGIVEMORE >

WITH THE ADCQUISITION OF A KALSTEIN EQUIPMENT

YOU MAKE A CONTRIBUTION TO:





https://onetreeplanted.org



biomédicale

https://www.humatem.org/



https://www.maniapurefoundation.org/



ANY DOUBT?Contact us!

Articles Kalstein

(Social Networks and Official Websites)







Article of the week: How does the climate affect your microscope?

Read more on Kalstein's social medias or official websites





Article of the week: What is the importance of the laboratory refrigerator?

Read more on Kalstein's social medias or official websites https://kalstein.eu/articles



PARIS - FRANCE HEADQUARTER

2 Rue Jean Lantier 75001 Paris - France

Tlf: +33 (0) 01 78 95 87 89 **Cel:** +33 (0) 6 80 76 07 10 sales@kalstein.eu

https://kalstein.eu/ https://www.kalstein.fr/


Kalstein Training Videos

(Youtube Channel and Official Websites)



Kalstein France - Jacinto Convit Foundation / Allianc...

23 views • 3 years ago



Kalstein's Microscopes

445 views • 1 week ago

